Starshade Technology Workshop

Webster Cash University of Colorado December 1, 2016

Recent Progress, Needs and Opportunities

In context of Rendezvous Mission

Definition of Mission

Very Poorly Defined

Based on EXO-S design which is known to have problems.

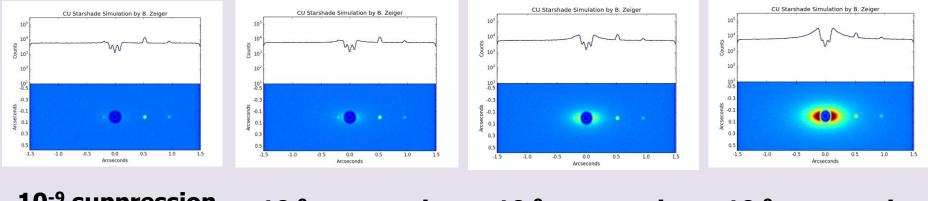
Should be spectroscopy driven. That's the "Search for Life" that everyone wants.

But that makes our sources effectively 100x fainter

Drives the design at a fundamental level.

Science Capabilities

WFIRST Telescope, 0.1" IWA Starshade Earths @ 0.1" 0.2"; Jupiter @ 0.5"; Saturn @ 1" Includes local zodiacal light and dark noise

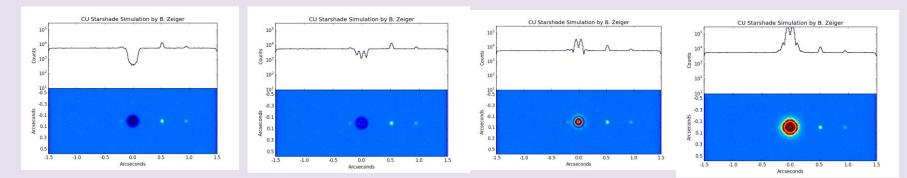


10⁻⁹ suppression 0.3 Zodis

10⁻⁹ suppression 1 Zodi **10**⁻⁹ suppression **3** Zodis **10⁻⁹ suppression 10 Zodis**

Technical Requirements

WFIRST Telescope, 0.1" IWA Starshade Earths @ 0.1" 0.2"; Jupiter @ 0.5"; Saturn @ 1" Includes local zodiacal light and dark noise



Total suppression No exozodi 10⁻⁹ suppression No exozodi 10-8 suppression10-7 suppressionNo exozodiNo exozodi

Development and Demonstration Its always been about showing they work

I have 47 years of experience in development of Space Observatories There are multiple technologies I invented and championed through flight.

And this I know:

The key to success is building an experience base.

Just Do It

Starshade Critical Technology

Enabling Technologies

Precision Shape ControlMaintain edge positionMaintain structure shape

Thin Edge TreatmentMaintain edge stabilityMinimize stray light

Precision Deployment Minimize jitter

Maintain petal location

Opaque Membrane

Maintain opacityLightweight

2 Axes Formation Flying

Maintain 1m alignmentMinimize jitter

Enhancing Technologies

Solar Electric Propulsion •NEXT engine

- Increase observable targets
- •Reduce propellant mass

Lightweight S/C Structures •Increase observable targets •Reduce overall mass

Lab Studies

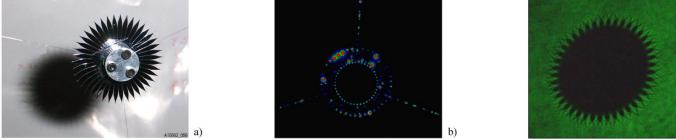
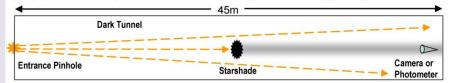


Figure D-12 a): A test starshade, 35mm tip to tip made from silicon by lithographic techniques and suspended by three thin wires with a = b = 8mm, n = 6, and 42 petals; b) image of starshade back-illuminated by diverging beam of sunlight with approximately the same Fresnel number as expected in flight; clearly visible are scattering off support wires, two rings of bright points that correlate with tips of petals and gaps at bases of petals; c) when illuminated with coherent light (a green HeNe laser), one can see that diffraction by the starshade is primarily in the azimuthal direction.

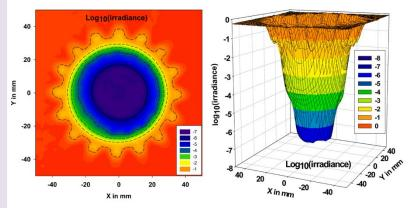


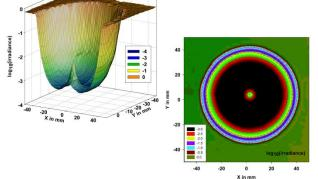




c)

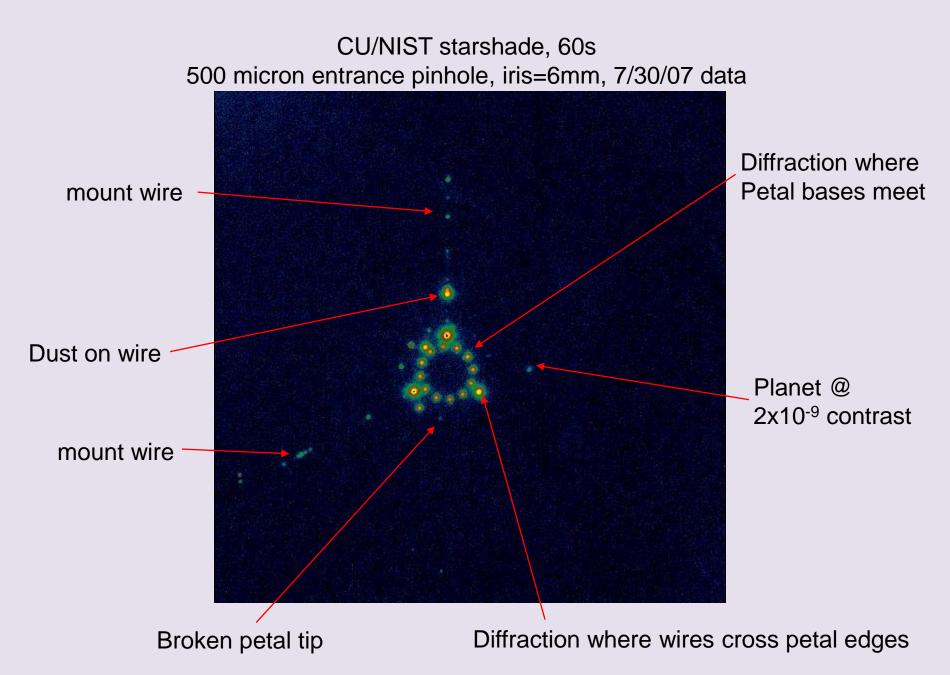
d) Schematic of test beamline; a heliostat feeds sunlight into the dark tunnel; a photon counting photometer scans the shadow to measure its depth; a camera can image the diffraction and scatter by defects around the starshade.



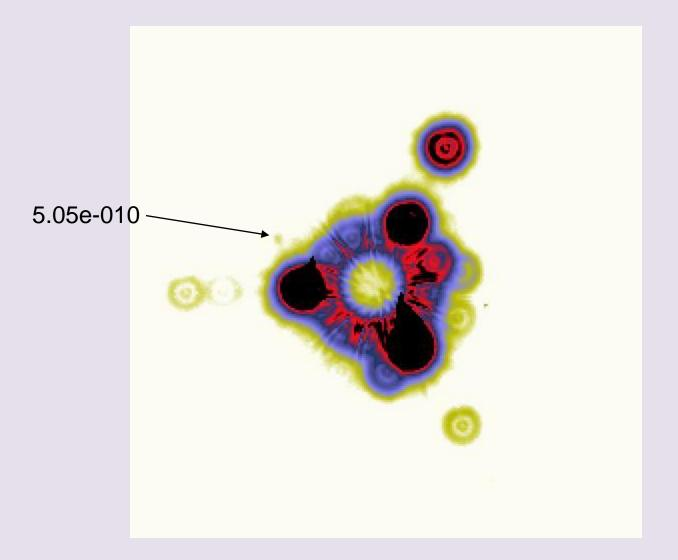


f) Photometer mapping of shadow from 16 petal silicon starshade in white light shows suppression of several orders of magnitude of irradiance within a few millimeters, with an ultimate suppression level of $< 1 \times 10^{-7}$.

g) Map of shadow from a precision circular disc in white light showing amplitude of Poisson's spot at a predicted irradiance level 1% of incident level, verifying the photometric accuracy of measurement facility.



6/19/07 Image27- 600sec



TDEM Field Test #1

- The first of three field tests that will be carried out on TDEM contract
- Testing carried out over 5 nights From May 28th to the morning of June 2nd
- Testing range is 2km range with the Starshade in the middle











Starshades Tested

- 4 Starshades were tested
 - a. Hypergaussian built by Northrop Grumman, Same starshade as tested previously
 - b. Numerically determined IZ5, built by Northrop Grumman to JPL prescription
 - c. Numerically determined IZ5, built by JPL to identical prescription
 - d. Numerically determined HS25, built by JPL









Starshade Images

x 10⁻⁷

2.5

2

1.5

1

0.5

0

x 10⁻⁷

2.5

2

1.5


1

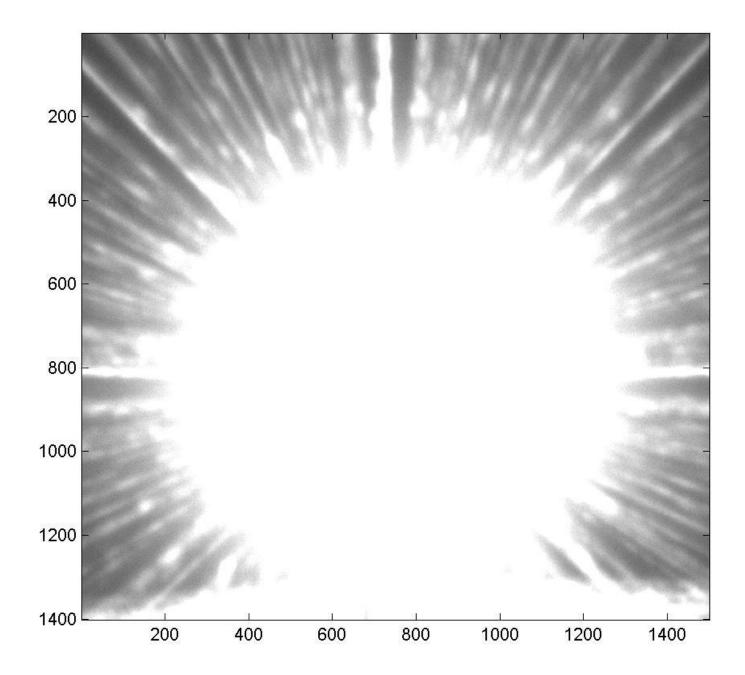
0.5

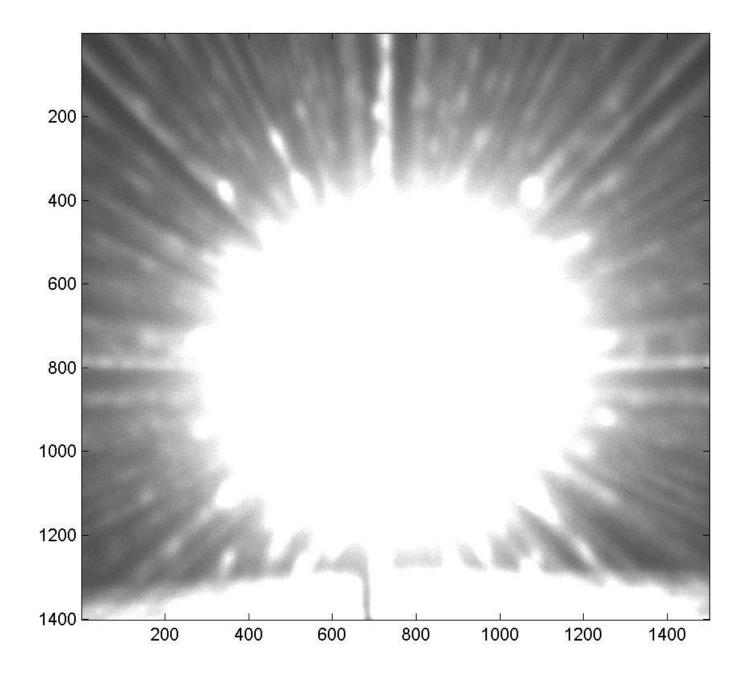
0

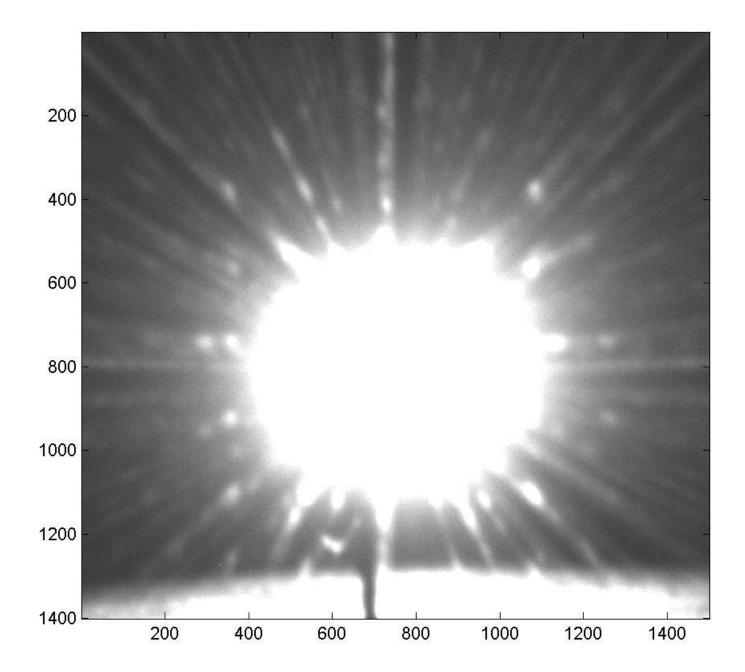
Contrast

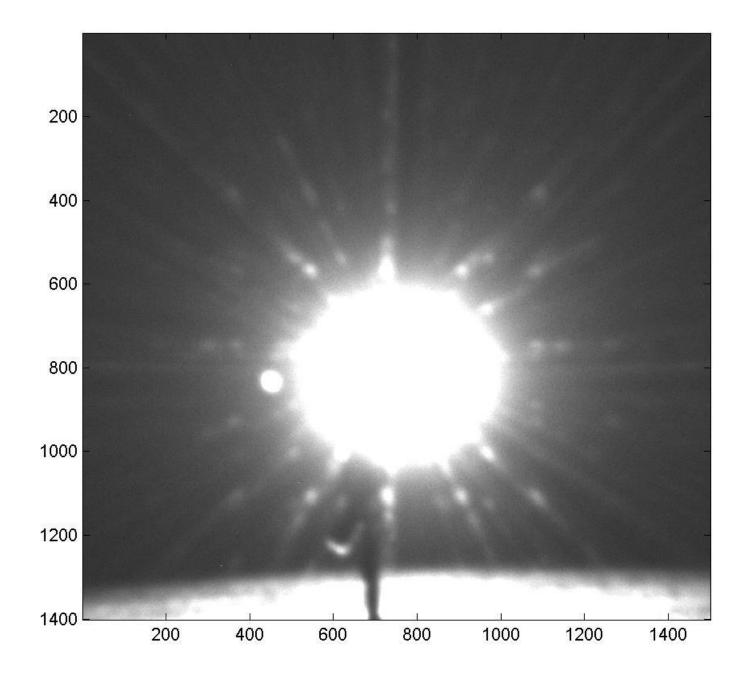
Contrast






































THE VALUE OF PERFORMANCE.


NORTHROP GRUMMAN


Sequence 2







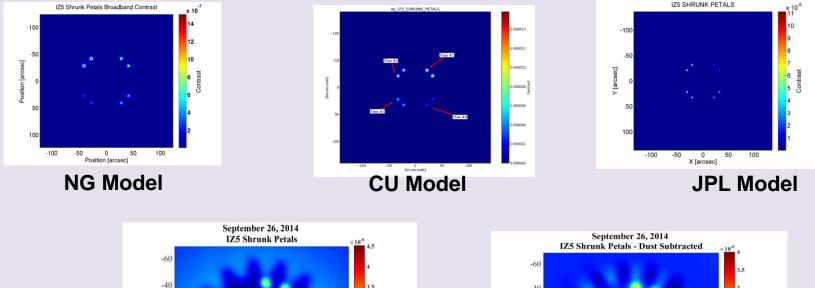


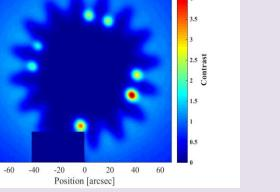


Model Validation

But Models Cannot Be Validated They are always wrong.

What needs validation is performance. Models must be adjusted to follow lab results





Measured


Position [arcsec] 0 50

40

60


Measured & Dust Subtracted


Approved for public release; NGAS Case 15-1679 dated 8/26/15.



Integrated Light Field Mirror









• 12 astronomical magnitudes shown in this image


ET Phone Home



Flashlight







Needs and Opportunities

We have no support as of the end of this month.

Therefore there is no opportunity to move forward.